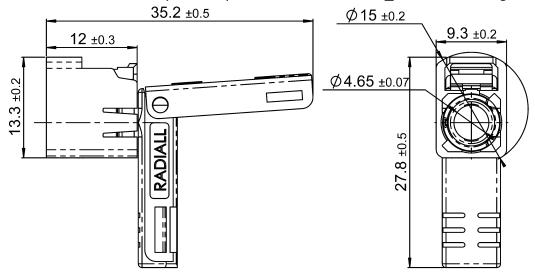
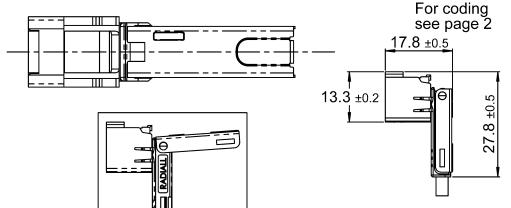
R/A R3C FEMALE HOUSING

R197.125._80

SMB CARLOCK

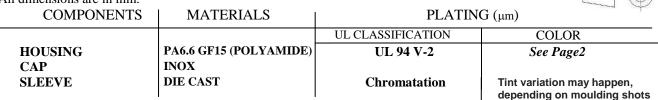
To obtain the complet P/N please fill in the blank "_" with the coding letter





Housing to be used with: -R299.197.600 -R299.197.610

All dimensions are in mm.



PACKAGING

Standard	Other
1000	Contact us

MECHANICAL CHARACTERISTICS

SCALE: 1/1

ENVIRONMENTAL

Mating life 100 Cycles mini Operating temperature -40/+110 ° C

Weight **4,85** g

Issue: 1506 C

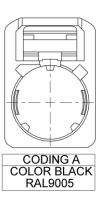
In the effort to improve our products, we reserve the right to make changes judged to be necessary.

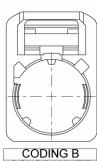


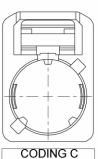
R/A R3C FEMALE HOUSING

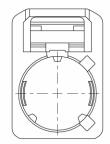
R197.125._80

SMB CARLOCK





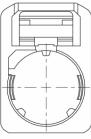


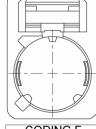


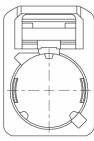
CODING B COLOR WHITE RAL9001

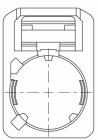
CODING C COLOR BLUE RAL5005

CODING D COLOR CLARET VIOLET RAL4004







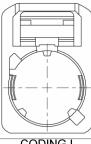


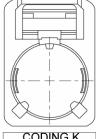
CODING E COLOR GREEN RAL6002

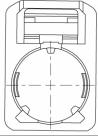
CODING F COLOR BROWN RAL8011

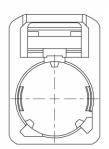
CODING G COLOR GREY RAL7031

CODING H COLOR VIOLET RAL4003







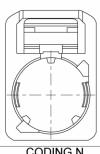


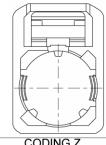
CODING I COLOR BEIGE RAL1001

CODING K COLOR CURRY RAL1027

CODING L COLOR CARMINE RED RAL3002

CODING M COLOR PASTEL ORANGE RAL2003





CODING N COLOR PASTEL GREEN RAL6019

CODING Z COLOR WATER BLUE RAL5021

To obtain the complete P/N please fill in the blank "_" with the coding letter

Issue: 1506 C

In the effort to improve our products, we reserve the right to make changes judged to be necessary.



R/A R3C FEMALE HOUSING

R197.125._80 **SMB CARLOCK**


RECOMMENDED MOUNTING PROCEDURE



• Aligned the R/A coax with the sub-assembly




• Push the terminal into the sub-assembly







• fold down the cap onto the sleeve and push it until the click



Issue: 1506 C

In the effort to improve our products, we reserve the right to make changes judged to be

