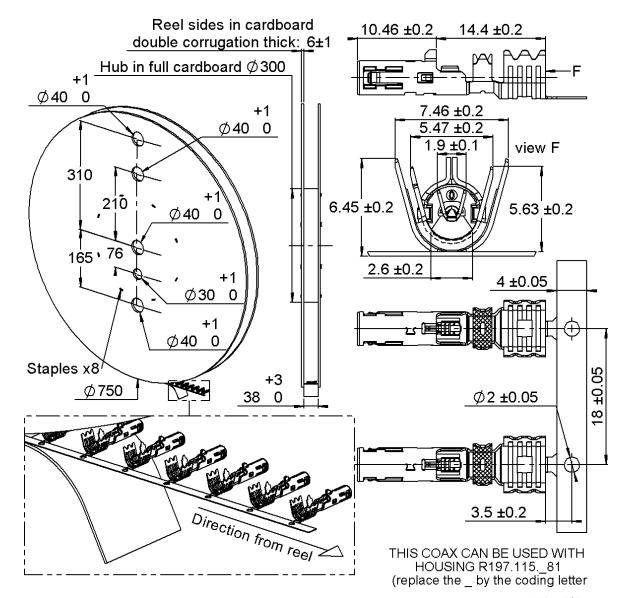
R3C FEMALE COAX CAB 5/50

PACKAGING REEL 3000

R299.197.230

STANDARD CABLE



All dimensions are in mm.

COMPONENTS	MATERIALS	PLATING (μm)	
BODY CENTER CONTACT OUTER CONTACT INSULATOR	BRONZE BRONZE	TIN 3 OVER NICKEL 2 SELECTIVE GOLD+ SELECTIVE TIN	
	POLYMER	UL CLASSIFICATION	COLOR
	- -	- UL94-V0	NATURAL

Standard Packaging: 3000+/-2%*

Issue: 1408 D

In the effort to improve our products, we reserve the right to make changes judged to be necessary.



^{*} Nota: possibility of having a maximum of five missing parts consecutively on the tape

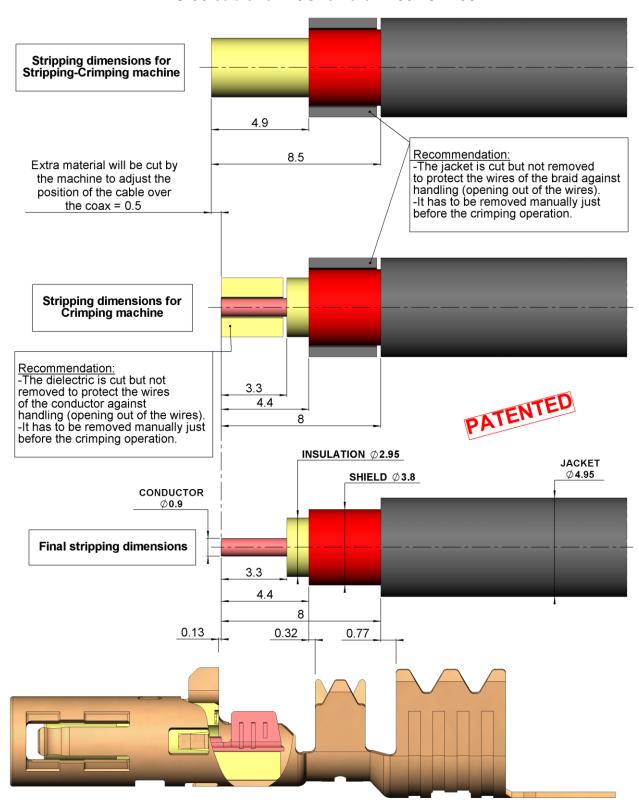
R3C FEMALE COAX CAB 5/50

R299.197.230

PACKAGING REEL 3000

STANDARD CABLE

Recommanded stripping dimensions of the RG 58 cable for R3C female R299.197.230



Issue: 1408 D

In the effort to improve our products, we reserve the right to make changes judged to be

necessary.



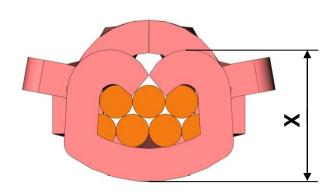
R3C FEMALE COAX CAB 5/50

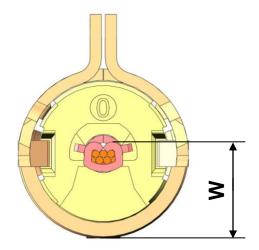
PACKAGING REEL 3000


R299.197.230

STANDARD CABLE

crimping height **						
Conductor type	conductor/body W	Conductor X	braid Y	jacket Z		
stranded	2.7±0.05	1.18±0.05	3.7+0.05/-0.1	4,8+0.05/-0.1		







Measure on first teeth

Measure in this area because of the bottom hole

** CAUTION

- -Before using applicator, make sure the press is calibrated :135,8 mm from the lower dead point up to the base
- -Crimping height may change depending on the manufacturer of the cable, for more informations please contact us
- -We recommend to make electrical test after each set up of the applicator:

 Outer and center contact continuity+Dielectric withstanding voltage 800Vrms, 50Hz

 Insulation resistance 1000 Mohms

Cable retention = 110Newton mini during 5 seconds with electrical continuity

Issue: 1408 D

In the effort to improve our products, we reserve the right to make changes judged to be necessary.

